

Series 202 Product Overview

Features:

- Two bar styles available
- Low profile T-Handle version available
- Available in stainless steel
- Accommodates M6 or 1/4" spindle accessories
- BLK models feature a black, non-reflective finish

Applications:

- Checking fixtures
- Assembly & test
- Light machining
- Woodworking

Also Available:

See page 7.1 for accessories

802-U Pneumatic Toggle Clamp (See page 9.5)









202-SS Flanged Base Solid Bar Stainless Steel

















202305
Flanged Grip.
Provides added safety
and protection. Fits all
202 Series (except
T-Handle) clamps.
Order separately.



Note: Clamps shown with included accessories.

1 This item is available upon request

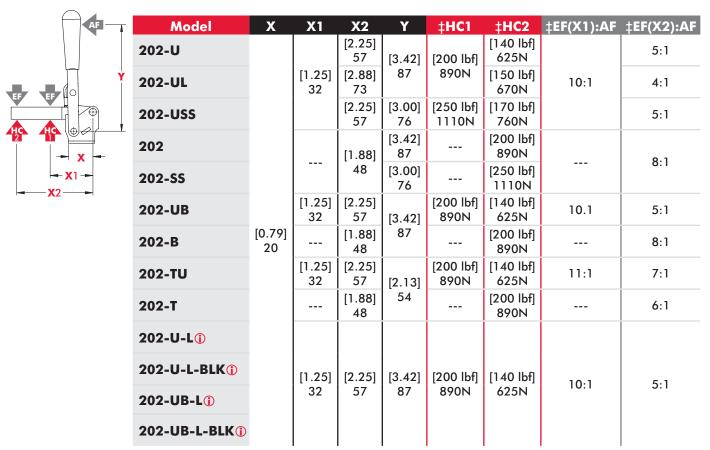


Series 202 Technical Information

					Accessories (Supplied)	
Model	Max. Holding Capacity	Clamp Bar Opening (+10°)	Handle Opening (+10°)	Weight	Spindle Assembly	Flanged Washers
202-U	890 N [200 lbf]		65°	0,16kg [0.35lbs]	202208-M	215105
202-UL		110 N [250 lbf] 890 N [200 lbf]				
202-USS	1110 N [250 lbf]				202943-M	215905
202	890 N [200 lbf]			0,15kg [0.33lbs]	202208-M	
202-SS	1110 N [250 lbf]				205943-M	
202-UB				0,16kg [0.35lbs]		215105
202-В				0,15kg [0.33lbs]		
202-TU				0,17kg [0.38lbs]		
202-T	890 N [200 lbf]			0,16kg [0.35lbs]		
202-U-L(i)						
202-U-L-BLK(i)						
202-UB-L(i)						
202-UB-L-BLK(i)						

¹ This item is available upon request

Series 202 Holding Capacities



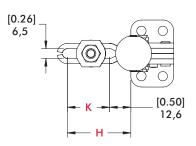
Dimensions shown "mm [inch]" **‡ HC** = Holding Capacity, **EF** = Exerting Force, **AF** = Applied Force

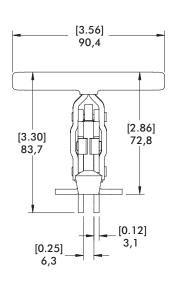
¹ This item is available upon request

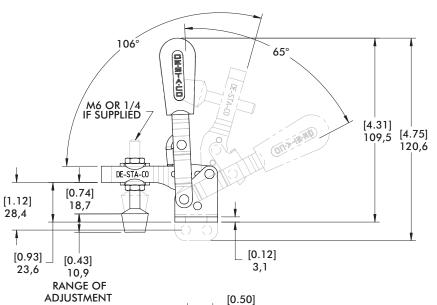


Series 202 Standard Clamp Dimensions 202/-U/-UL/-USS/-SS/-UB/-B/-TU/-T





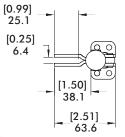




Series 202 Open Bar



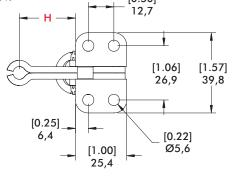
See page (7.7) for complete offering of open bar accessories



	[(0.25] 6.4	1			
			-	[1.5 38.		
a.				- [²	.51] 63.6	-

Straight	Base
Mode	el
202 -UB	8- L (j)

202-UB-L-BLK(i)



mm [INCH]
THIRD ANGLE PROJECTION

Bar Style	Clamp Models	Н	K
	202-U/202-UB/ 202-USS/202-TU	[1.73] 44,1	[0.98] 25
	202 -UL ①	[2.29] 58,1	[1.51] 38,4
	202/202 -B / 202 -T /202 -SS	[1.08] 27,4	
3	202- U-L ①/ 202- UB-L ①	[1.50] 38,1	

i This item is available upon request



Application Areas

Clamping during the assembling, drilling, testing, gluing, locking of covers and much more. The vertical clamp is the most frequently used product whenever clamping products are to be integrated with a manual fixture.

The essential product features

- In the clamping position, the handle is vertical
- Vertical clamps open at an angle between 75° and 215°
- Vertical clamps are offered with U-shaped or heavy-duty solid clamping bars
- Vertical clamps have a straight or flanged base.
 The heavy-duty vertical clamps possess a base that can be welded on without a hole pattern

